

ST (Soft Seal) Fitting Series



Hose Fitting

Best fit for cooling pipes and hoses! Safe, easy and quick connection!



Easy & Quick

No leaks/uncoupling

Robust & Rust-free

- Choose from a wide variety of fittings: elbow, T-shape, taper-threaded, parallel-threaded and connector.
- We can also manufacture ball valves for e1Touch fittings.

IHARA SCIENCE CORPORATION

e1Touch

e1Touch Features

e1Touch hose fittings provide a complete seal thanks to a structure that uses an insert inside the hose that locks tight with the sleeve. This prevents water leakage and stops the hose from coming off.

Furthermore, the hose connector and the main body for the fitting can be coupled or released easily. The main body is interchangeable with the BI-Lok fittings, which provides a wide variety of fitting shapes that you can choose from.

Easy Handling

The insert can be attached to the hose with ease.

The best tightening for the nut is very clear.

(Simply tighten the nut until it reaches the wall on the main body.) Disassembly is easy.

(When disassembling, the hose can easily be separated from the main body, which minimizes the space for the hose to move.)

Disassembly and reassembly can be performed over and over again.

Performance

Good tightening balance provides a pressure performance higher than the burst pressure for the hose.

This fitting boasts excellent air tightness.

The diameter of the insert's hole is exactly the same as the inner diameter of the hose, thus keeping airflow steady even at the hose junction.

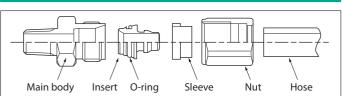
The main body is a BI-Lok fitting, making it easy to change from hard piping to soft piping.

Basic Structure

E1 CT

LN: Male, elbow

Shape³ CT: Male, straight connector



Χ

Ø6 x Ø11

Ø8 x Ø13.5

Ø9 x Ø15

Order Tips: Model Description

6

9 x 15: 10 x 16: Ø10 x Ø16 32 x 41: 12 x 18: Ø12 x Ø18

6 x 11: 8 x 13.5:

*Additional shapes and types of threading not listed above are also available. For details, please contact our sales representatives

ISO9001 Certified Office

Certified office for high-pressure gas facility testing and manufacturing, certified office for N valves and N-II fittings TÜV Rheinland Japan Ltd. Certified Plant

11

Hose size (I.D. x O.D.)

15 x 22:

19 x 26:

25 x 33:

Ø15 x Ø22

Ø19 x Ø26

Ø25 x Ø33

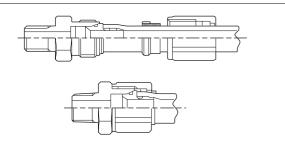
Ø32 x Ø41

IHARA SCIENCE CORPORATION

Material

Part name	Main body	Insert	O-ring	Sleeve	Nut
Material	SUS316	SUS304	Viton	Polyacetal	SUS304

Tightening Procedure



- Cut the end of the hose at a right angle, and attach the nut and the sleeve to the hose.
- Place the insert in the hose.
- Push the insert into the hose until the hose reaches the insert's wall. • Slide the sleeve fully toward the insert.
- Screw the nut on the main body, tightening until it reaches the wall.

Applicable Hose

Screw size*

1/4

3/8

1/2

R4:

R6:

R8:

R12: 3/4

R16:


Soft PVC: Applicable to hoses with the inner and outer diameters identical to those of TOYORON hoses from TOYOX Co., Ltd.

Hose Working Pressure

Material

SS: Stainless

Hose size (I.D. x O.D.)	Working pressure (MPa)	Hose size (I.D. x O.D.)	Working pressure (MPa)
4 x 9 – 10 x 16	0 – 1.0	19 x 26 – 25 x 33	0 – 0.6
12 x 18 – 15 x 22	0 - 0.8	32 x 41	0 – 0.4



Head Office : 11-3 Takanawa 3-chome Minato-ku, Tokyo 108-0074 Japan Phone: +81-(0)3-6721-6981 Fax:+81-(0)3-6721-6991